

Beyond Transparency: Bill of IT & Business Insights

Ed Hayman, Senior Director, Product Management Stephen Bidgood, Solutions Consultant

November 2017





Beyond Transparency with Apptio Business Insights



Optimize hardware assets, service desk efficiency, and data center utilization and capacity to reduce IT spend.



Rationalize your application portfolio by eliminating redundancies and driving usage and adoption.



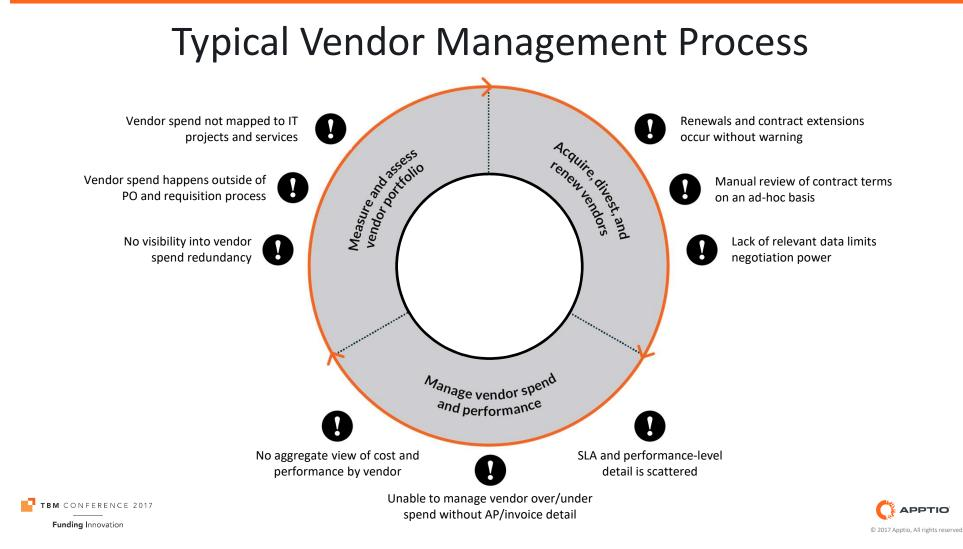
Optimize and align your vendor portfolio spend, performance, and contract terms to your IT strategy.



Get the most value out of your SaaS investments across Salesforce[®], ServiceNow[®], Office 365[®], and more.

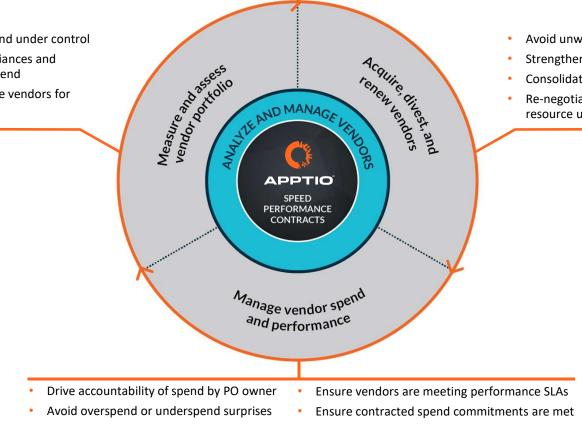






Business Outcomes with Apptio Vendor Insights

- Bring non-managed spend under control
- Identify unexpected variances and opportunities to shift spend
- Consolidate or rebalance vendors for volume discounts



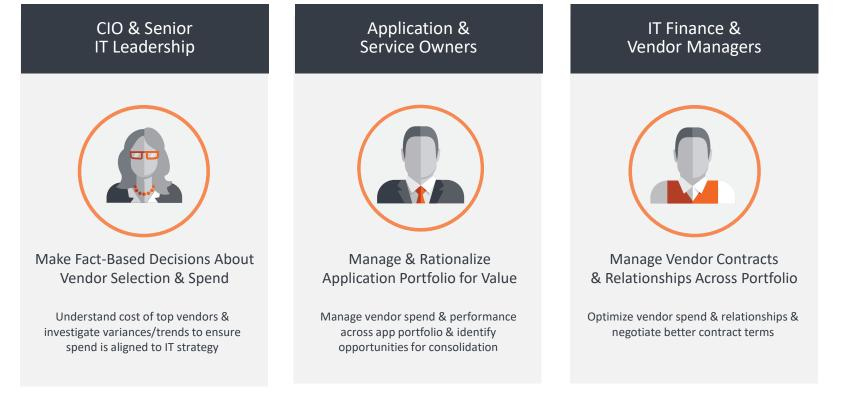
- Avoid unwanted auto-renewals
- Strengthen vendor negotiations
- Consolidate application contracts
- Re-negotiate optimal pricing based on resource utilization and ARC/RRC terms

TBM CONFERENCE 2017

Manage resource unit variances based on ARC/RRC terms



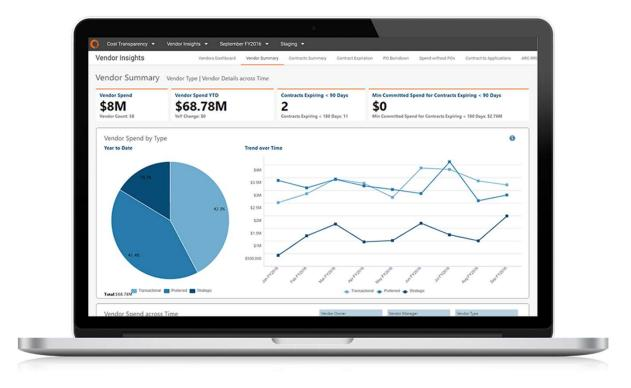
Vendor Insights Value by Role



© 2017 Apptio, All rights reserved.

TBM CONFERENCE 2017 **Funding** Innovation

Vendor Insights Product Demo



TBM CONFERENCE 2017 **Funding** Innovation



Real Results with Vendor Insights

We no longer have to pour through individual contract details to get the big picture on vendor spend and performance

6 We didn't have a good way to identify spend outside of our PO process which impacted our ability to plan for upcoming vendor spend

Being able to monitor PO burndown allows us to avoid end of period overspend surprises or worse – budget claw backs for areas of underspend

6 Vendor Insights lets us identify areas of redundancy so we can adjust spending

© 2017 Apptio, All rights reserved

TBM CONFERENCE 2017 **Funding** Innovation

Beyond Transparency with Apptio Bill of IT

Showback



Chargeback







Common Challenges

IT allocations are high-level and indefensible



Difficult to evaluate IT alternatives, change allocations or improve service

Business consumes IT service like it's free



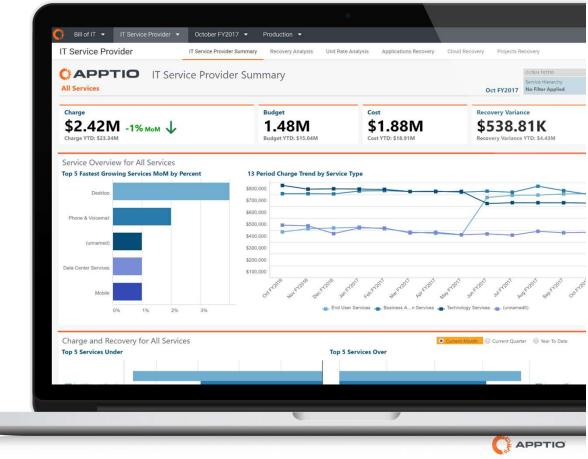




Showback / Chargeback to Business Consumers

Drive Consumption Behavior

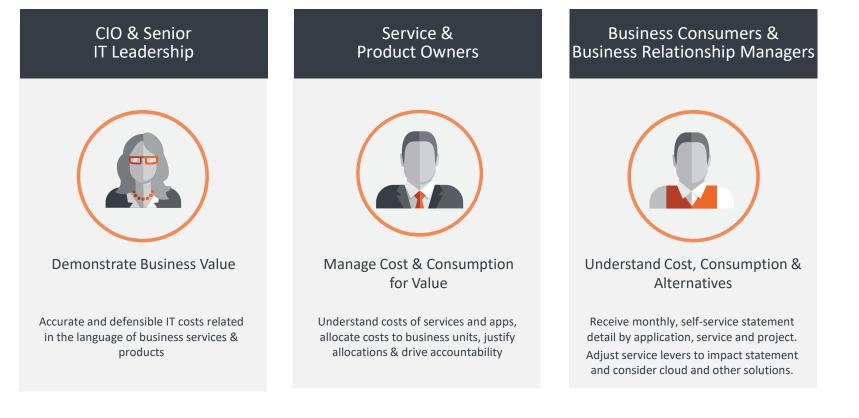
Automate Monthly Billing



TBM CONFERENCE 2017 **Funding** Innovation

© 2017 Apptio, All rights reserved.

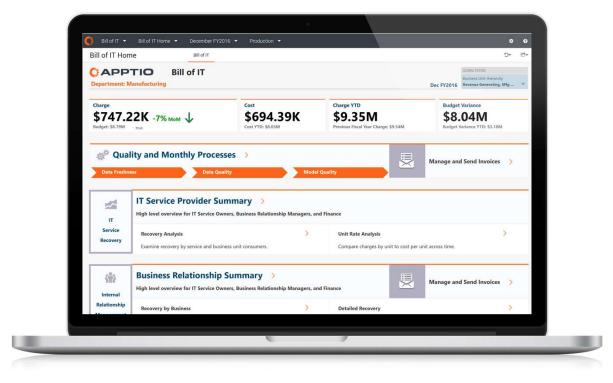
Bill of IT Value by Role



TBM CONFERENCE 2017



Bill of IT Product Demo



Funding Innovation



Real Results with Bill of IT

Business was so pleased with Bill of IT consumption showback, they led the charge to replace the company's fixed IT cost allocations with a consumption-based cost model.

6 Completed a service transformation, now show consumers the price levers where they can choose to turn on and off costs.

6 6 1/3 reduction in run costs & 20% increase in discretionary spend.

6 6 Choices by the business drove a 35% reduction in physical servers.

TBM CONFERENCE 2017





